2019 Issue 41

From October 28 to November 1

Authors

CCXI Overseas Business Department						
Mia Zhu	010-66428877-570					
	<u>llzhu@ccxi.com.cn</u>					
Lina Wana	010 66420077 451					

Lina Wang 010-66428877-451 jlwang@ccxi.com.cn

CCXAP

Na Yu	852-28607123
	<u>na_yu@ccxap.com</u>
Jacky Lau	852-28607125
	jacky_lau@ccxap.com

Other

Rong Tian	852-28607119
	<u>rong_tian@ccxap.com</u>

Date: November 7, 2019

CCXI & CCXAP

Cross-border Bonds Weekly Report

The Fed delivered third rate cut this year; new issuance of Chinese offshore bonds declined

Headline: The Fed delivered third rate cut this year

On October 30, the Fed announced interest rate cut for the third time this year. The central bank lowered its benchmark interest rate by 25bp to a target range between 1.5% and 1.75%, in line with the market expectation. Since July 2019, the Fed has cut interest rates by 75bp accumulatively. The market believed that the Fed would pause a further cut in December indicated by the hawkish statement.

Exchange Rate: RMB exchange rates dropped

The intermediate price, onshore and offshore RMB exchange rates declined because of US-China trade optimism and weak US Dollar index.

Interest Rate: China Government Bond yields rose, while US Treasury yields fell

Easing of China-US trade frictions and recovery of economic data lifted the yields of China Government Bonds. The Fed cut US interest rates again and treasury yields fell. As of November 1, the yield spread between China and US 10-year note was 156.5bp, widening by 12.3bp from last Friday and 101.2bp from the beginning of the year.

Chinese Offshore Bond Market

Primary Market: New issuance declined, real estate enterprises were the key issuers

From October 28 to November 1, there were 7 new issues with a total issued volume of USD2.1 billion, decreasing by 52.9% from last week, of which real estate enterprises were the key issuers.

Secondary Market: Returns on investment grade bonds and high-yield bonds rose As of November 1, the YTD return on Chinese USD corporate bond index rose by 26bp over last week to 9.15%, of which investment grade bond index was 8.62% and high-yield bond index was 10.65%, increasing by 36bp and 3bp over last week, respectively.

Panda Bond Market: No new issuance this week

Headline: The Fed delivered third rate cut this year

On October 30, the Fed announced interest rate cut for the third time this year. The central bank lowered its benchmark interest rate by 25bp to a target range between 1.5% and 1.75%, which has been widely anticipated by the market. Since July 2019, the Fed has cut interest rates by 75bp accumulatively in order to prevent the downturn risk of economies affected by external factors.

The Federal Open Market Committee stated that economic activity has been rising at a moderate rate. Although household spending has been rising at a strong pace, business fixed investment and exports remained weak. On a 12-month basis, overall inflation and inflation for items other than food and energy were running below 2%. In light of the implications of global developments for the economic outlook as well as muted inflation pressures, the Committee decided to lower the target range for the federal funds rate. The Fed made two significant changes to the language of its monetary policy statement: (1) it would "assess the appropriate path" for rates instead of "act as appropriate to sustain the expansion"; and (2) it would "continue to monitor the implications of incoming information". Powell reaffirmed the monetary policy stance was appropriate during his press briefing. He said the Fed would keep its policy steady as long as there are no threats to its outlook for a moderately growing economy. The market believed that the Fed would pause a further cut in December after its hawkish statement.

Exchange Rate: RMB exchange rates dropped

During the week, the intermediate price, onshore and offshore RMB exchange rates declined because of US-China trade optimism and weak US Dollar index. As of November 1, the intermediate price of the RMB exchange rate closed at 7.0437, dropping by 312bp from last Friday; while the onshore and offshore RMB exchange rate fell by 340bp and 94bp from last Friday, closing at 7.0376 and 7.0417, respectively.



Figure 1 : RMB Exchange Rate

Sources: Eastmoney, CCX research

Interest Rate: China Government Bond yields rose, while US Treasury yields fell

During the week, easing of China-US trade frictions and recovery of economic data lifted the yields of China Government Bonds. As of November 1, the maturity yields of 1-year, 3-year, 5-year, 7-year and 10-year Government Bonds rose from last Friday, closing at 2.6576%, 2.8806%, 3.0639%, 3.2538% and 3.2757%, respectively.

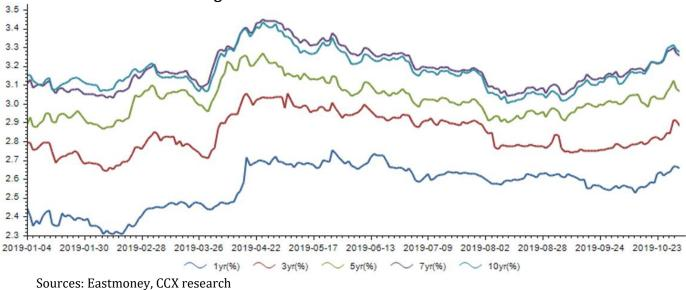
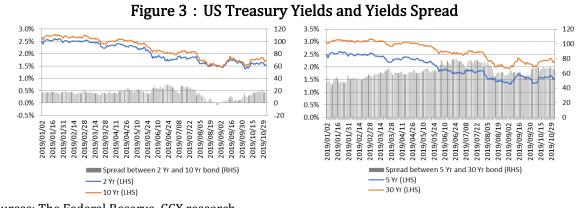


Figure 2 : China Government Bond Yields

The Fed cut US interest rates again by 25 bp to a target range between 1.5% and 1.75% this week and treasury yields fell. As of November 1, the 2-year, 5-year, 10-year and 30-year Treasury yields closed at 1.56%, 1.55%, 1.73% and 2.21%, decreasing by 7bp, 7bp, 7bp and 8bp over last Friday. In terms of Treasury yield spreads, the spread between the 2-year and 10-year was at 17bp, unchanged from last Friday, while the spread between the 5-year and 30-year narrowed by 1bp to 66bp from last Friday. As of November 1, the yield spread between China and US 10-year note was 156.5bp, widening by 12.3bp from last Friday and 101.2bp from the beginning of the year.



Sources: The Federal Reserve, CCX research

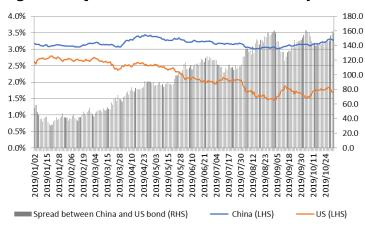


Figure 4 : Spread between China and US 10-year bond

Sources: Bloomberg, ChinaBond.com.cn, CCX research

The credit spread of Barclays Asia USD investment bond and high-yield bond increased. As of November 1, investment-grade bond spreads rose by 1.4bp to 131bp from last week, and high-yield spreads increased by 7.8bp to 511bp from last week.



Figure 5 : Credit spread of investment grade bond and high-yield bond index

Chinese Offshore Bond Market

Primary Market: New issuance declined, real estate enterprises were the key issuers

From October 28 to November 1, there were 7 new issues with a total issued volume of USD2.1 billion, decreasing by 52.9% from last week, of which real estate enterprises were the key issuers.

Pricing Date	Obligor	Currency	Amount (million)	Coupon (%)	Maturity	Tenor	Industry	Issuer Rating (Moody's/S&P/ Fitch)	Issue Rating (Moody's/S&P/ Fitch)
2019/10/29 CIF	I Holdings Group Co Ltd	USD	400	6.45	2024/11/7	5	Real Estate	Ba3/BB/BB	-/BB-/BBe
2019/10/29 Sur	ac China Holdings Ltd	USD	650	7.5	2024/2/1	4.25	Real Estate	Ba3/BB-/BB	B1/B+/BB
2019/10/30 Fos	un International Ltd	EUR	400	4.35	2023/5/6	3.5	Financials	Ba2/BB/-	Ba2/BB/-
2019/10/30	ngzhou Finance A estment Group Co Ltd	And USD	37	4.2	2020/11/1	363D	Financials	-/BBB/BBB	-/-/-
2019/10/30	ngrao Investment Hold up Co Ltd	ling EUR	50	4.5	2020/11/4	364D	Chengtou	-/-/BBB-	-/-/-
2019/10/30 Zhe	enro Properties Group Ltd	USD	300	9.15	2023/5/6	3.5	Real Estate	B1/B/B+	B2/-/B+e
2019/10/31 Cer	tral China Real Estate Ltd	USD	200	7.9	2023/11/7	4	Real Estate	Ba3/B+/BB-	-/-/BB-

Table 1 : New issuance of Chinese offshore bonds (20191028-20191101)

Sources: Bloomberg, CCX research

During this week, Kaisa Group Holdings Ltd and Changde Economic Construction Investment Group Co Ltd announced tap bond offering.

Table 2 : Tap bond offering (20191028-20191101)

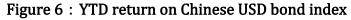
Pricing date	e Obligor	Currency	Amount	Coupon	Maturity	Tenor	Industry	Issuer Rating (Moody's/S&P/	Issue Rating (Moody's/S&P/
	U	,	(million)	(%)	,			Fitch)	Fitch)
2019/10/29	Kaisa Group Holdings Ltd	USD	600 (reoffered 200)	11.95	2022/10/22	3	Real Estate	B1/B/B	B2/B/B
2019/10/31	Changde Economic Construction Investment Group Co Ltd	USD	300 (reoffered 100)	6.6	2022/8/15	3	Chengtou	Ba1/-/-	Ba1/-/-

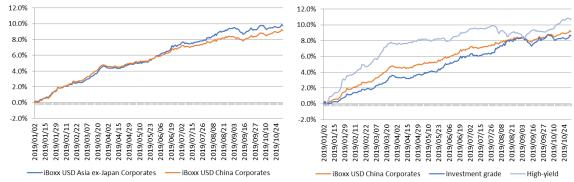
Sources: Bloomberg, CCX research

Recently, Qingdao City Construction Investment (Group) Limited and Beijing Capital Group Co Ltd planned to issue offshore bonds.

Secondary Market: Returns on investment grade bonds and high-yield bonds rose

As of November 1, the YTD return on Chinese USD corporate bond index rose by 26bp over last week to 9.15%, of which investment grade bond index was 8.62% and high-yield bond index was 10.65%, increasing by 36bp and 3bp over last week, respectively.





Sources: Bloomberg, CCX research

From October 28 to November 1, S&P Global Ratings revised the outlook on Powerlong Real Estate Holdings Ltd to stable from negative, and downgraded the outlook on China Railway Group Ltd and Jingrui Holdings Ltd to stable and negative respectively.

Table 3 : Credit rating changes of cross-border bond market	(20191028-20191101)

				Latest Ratin	Latest Rating			ıg	Rating	Reason of
	Entity	Sector	Entity Rating	Outlook	Date	Entity Rating	Outlook	Date	Agency	Change
Inte	rnational Rating:									
Upgrade	Powerlong Real Estate Holdings Ltd	Real Estate	B+	STABLE	2019/10/31	B+	NEG	2019/4/1	S&P	Enhanced debt control
Downgrade	China Railway Group Ltd	Industrials	BBB+	STABLE	2019/10/30	BBB+	POS	2018/11/3	S&P	Slower-than- expected deleveraging
Down	Jingrui Holdings Ltd	Real Estate	В	NEG	2019/11/1	В	STABLE	2018/3/28	S&P	Uncertain growth prospects

Sources: Bloomberg, Wind, CCX research

Panda Bond Market: No new issuance this week

As of November 1, there were 17 issuers that issued 31 Panda Bonds in 2019, with a total issuance amount of RMB 48.34 billion and an average coupon of 3.60%. These bonds were mostly issued in the Interbank Market and with tenor mainly on 3 years.

Table 4 : New issuance of Panda Bond in 2019	(20190101-20191101)
--	---------------------

Issuer	Amount (RMB billion)	Coupon (%)	Issue date	Maturity	Tenor	Bond Type	Issue Market	Local Rating Agency
BMW Finance N.V.	2	3.37	2019/10/21	2020/10/21	1	PPN	China Interbank Market	China Chengxin
BMW Finance N.V.	1	3.57	2019/10/21	2021/10/21	2	PPN	China Interbank Market	China Chengxin
China Traditional Chinese Medicine Holdings Co., Ltd.	0.5	2.80	2019/10/14	2020/7/9	0.74	SCP	China Interbank Market	China Chengxin
Semiconductor Manufacturing International Corp.	2	3.55	2019/10/11	2019/12/25	3	MTN	China Interbank Market	China Chengxin

Cross-border Bonds Weekly Report

China Power International Development Limited	0.5	2.80	2019/9/3	2020/5/30	0.74	SCP	China Interbank Market	China Chengxin
China Power International Development Limited	2	3.55	2019/9/5	2022/9/5	3	MTN	China Interbank Market	China Chengxin
China Mengniu Dairy Co. Ltd	1	2.96	2019/8/23	2020/2/19	0.5	SCP	China Interbank Market	China Chengxin
Daimler AG	3	3.84	2019/8/12	2022/8/12	3	PPN	China Interbank Market	China Bond Rating
Daimler AG	2	3.53	2019/8/12	2021/8/12	2	PPN	China Interbank Market	China Bond Rating
Cassa depositi e prestiti S.p.A.	1	4.50	2019/8/1	2022/8/1	3	Financial Bond	China Interbank Market	China Chengxin
Semiconductor Manufacturing International Corp.	2	3.10	2019/7/25	2020/4/20	0.76	SCP	China Interbank Market	China Chengxin
BMW Finance N.V.	1.5	3.30	2019/7/12	2020/7/12	1	PPN	China Interbank Market	China Chengxin
BMW Finance N.V.	2	3.98	2019/7/12	2022/7/12	3	PPN	China Interbank Market	China Chengxin
Malayan Banking Berhad	1	3.28	2019/6/21	2020/6/21	1	Financial Bond	China Interbank Market	China Chengxin
Malayan Banking Berhad	1	3.58	2019/6/21	2022/6/21	3	Financial Bond	China Interbank Market	China Chengxin
The Republic of Portugal	2	4.09	2019/6/3	2022/6/3	3	International Institutional Bond	China Interbank Market	Lianhe
Republic of the Philippines	2.5	3.58	2019/5/20	2022/5/20	3	International Institutional Bond	China Interbank Market	Lianhe
Trafigura Private Trading Enterprise Limited	0.54	5.49	2019/5/20	2022/5/20	3	PPN	China Interbank Market	Lianhe
CITIC Pacific Limited	1	3.90	2019/5/20	2022/5/20	3	Corporate Bond	Shanghai Stock Exchange	China Chengxin
Semiconductor Manufacturing International Corp.	1	3.10	2019/4/29	2019/10/26	0.5	SCP	China Interbank Market	China Chengxin
Semiconductor Manufacturing International Corp.	0.5	3.05	2019/4/29	2019/10/26	0.5	SCP	China Interbank Market	China Chengxin
China Mengniu Dairy Co. Ltd	1	3.35	2019/4/19	2019/12/30	0.7	SCP	China Interbank Market	China Chengxin
GLP China Holdings Limited	3.3	4.35	2019/3/18	2028/3/18	9	Corporate Bond	Shenzhen Stock Exchange	Shanghai Brilliance
United Overseas Bank Ltd	2	3.49	2019/3/14	2022/3/14	3	Commercial Bank Bond	China Interbank Market	China Chengxin
BMW Finance N.V.	3	4.00	2019/3/8	2022/3/8	3	PPN	China Interbank Market	China Chengxin
Semiconductor Manufacturing International Corp.	1.5	3.57	2019/3/4	2022/3/4	3	MTN	China Interbank Market	China Chengxin/ China Bond Rating
New Development Bank	2	3.00	2019/2/26	2022/2/26	3	International Institutional Bond	China Interbank Market	China Chengxin/ Lianhe
New Development Bank	1	3.32	2019/2/26	2024/2/26	5	International Institutional Bond	China Interbank Market	China Chengxin/ Lianhe
China Everbright Water Ltd	0.7	3.89	2019/1/21	2024/1/21	5	Corporate Bond	Shanghai Stock Exchange	Shanghai Brilliance
Beijing Enterprises Water Group Ltd	1	3.95	2019/1/11	2026/1/11	7	MTN	China Interbank Market	Shanghai Brilliance / Dagong
Beijing Enterprises Water Group Ltd	1	4.49	2019/1/11	2029/1/11	10	MTN	China Interbank Market	Shanghai Brilliance / Dagong

Sources: Bloomberg, CCX research

本文版权归中诚信国际信用评级有限公司、中国诚信(亚太)信用评级有限公司和/或其被许可人所有。本文件包含的所有信息受法律保护,未经中诚信国际事先书面许可,任何人不得复制、拷贝、重构、转让、传播、转售或进一步扩散,或为上述目的存储本文件包含的信息。

本文件中包含的信息由中诚信国际从其认为可靠、准确的渠道获得,因为可能存在人为或机械错误及其他因素影响,上述信息 以提供时现状为准。特别地,中诚信国际对于其准确性、及时性、完整性、针对任何商业目的的可行性及合适性不作任何明示或暗示 的陈述或担保。在任何情况下,中诚信国际不对任何人或任何实体就 a)中诚信国际或其董事、经理、雇员、代理人获取、收集、编 辑、分析、翻译、交流、发表、提交上述信息过程中可以控制或不能控制的错误、意外事件或其他情形引起的、或与上述错误、意外 事件或其他情形有关的部分或全部损失或损害,或 b)即使中诚信国际事先被通知该等损失的可能性,任何由使用或不能使用上述信 息引起的直接或间接损失承担任何责任。

本文件所包含信息组成部分中信用级别、财务报告分析观察(如有)应该而且只能解释为一种意见,而不能解释为事实陈述或购 买、出售、持有任何证券的建议。中诚信国际对上述信用级别、意见或信息的准确性、及时性、完整性、针对任何商业目的的可行性 及合适性不作任何明示或暗示的担保。信息中的评级及其他意见只能作为信息使用者投资决策时考虑的一个因素。相应地,投资者 购买、持有、出售证券时应该对每一只证券、每一个发行人、保证人、信用支持人作出,自己的研究和评估。

巾诚信国际 CCXI

中诚信国际信用评级有限责任公司

- 地址: 北京市东城区朝阳门内大街 南竹竿胡同 2 号银河 SOHO6 号楼 邮编: 100020
- 电话: (8610) 6642 8877
- 传真: (8610) 6642 6100
- 网址: http://www.ccxi.com.cn



中国诚信(亚太)信用评级有限公司

- 地址: 香港中环康乐广场1号 怡和大厦8楼805-808室
- 电话: (852) 2860 7111
- 传真: (852) 2868 0656
- 网址: http://www.ccxap.com

China Chengxin International Credit Rating Co., Ltd Address: Building 6, Galaxy SOHO, No.2 Nanzhugan hutong, Chaoyangmennei Avenue, Dongcheng district, Beijing, 100020 Tel: (8610) 6642 8877 Fax: (8610) 6642 6100 Website: http://www.ccxi.com.cn

China Chengxin (Asia Pacific) Credit Ratings Company Limited
Address: Suites 805-808, Jardine House, 1 Connaught Place,
Central, Hong Kong
Tel: (852) 2860 7111
Fax: (852) 2868 0656
Website: http://www.ccxap.com